

PAA517Hu02

Polyclonal Antibody to Keratin 15 (KRT15)

Organism Species: Homo sapiens (Human)

Instruction manual

FOR IN VITRO USE AND RESEARCH USE ONLY
NOT FOR USE IN CLINICAL DIAGNOSTIC PROCEDURES

10th Edition (Revised in Jan, 2014)

### [ PRODUCT INFORMATION ]

**Immunogen:** KRT15, Human **Purification:** Affinity Chromatography.

Clonality: Polyclonal Applications: WB, ICC, IHC-P, IHC-F, ELISA

Host: Rabbit Concentration: 200µg/mL

**Immunoglobulin Type**: IgG **UOM**: 100μg

#### [ IMMUNOGEN INFORMATION ]

Immunogen: Recombinant KRT15 (Glu105~Glu411) with N-terminal His-Tag

expressed in E.coli.

Accession No.: RPA517Hu02

#### [ANTIBODY SPECIFITY]

The antibody is a rabbit polyclonal antibody raised against KRT15. It has been selected for its ability to recognize KRT15 in immunohistochemical staining and western blotting.

#### [APPLICATIONS]

Western blotting: 1:50-400

Immunocytochemistry in formalin fixed cells: 1:50-500

Immunohistochemistry in formalin fixed frozen section: 1:50-500

Immunohistochemistry in paraffin section: 1:10-100 Enzyme-linked Immunosorbent Assay: 1:100-200

Optimal working dilutions must be determined by end user.



### [CONTENTS]

**Form & Buffer:** Supplied as solution form in PBS, pH7.4, containing 0.02% NaN<sub>3</sub>, 50% glycerol.

#### [ QUALITY CONTROL ]

**Content:** The quality control contains recombinant KRT15 (Glu105~Glu411) disposed in loading buffer.

**Usage:** 10uL per well when 3,3'-Diaminobenzidine(DAB) as the substrate.

5uL per well when used in enhanced chemilumescent (ECL).


**Note:** The quality control is specifically manufactured as the positive control. Not used for other purposes.

**Loading Buffer:** 100mM Tris(pH8.8), 2% SDS, 200mM NaCl, 50% glycerol, BPB 0.01%, NaN<sub>3</sub> 0.02%.

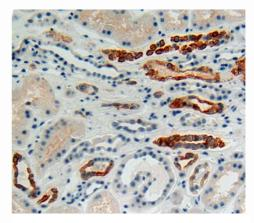
#### [STORAGE]

Store at 4°C for frequent use. Stored at -20°C to -80°C in a manual defrost freezer for one year without detectable loss of activity. Avoid repeated freeze-thaw cycles.

### [ IMAGES ]



Used in Western Blot, Sample: Recombinant KRT15, Human



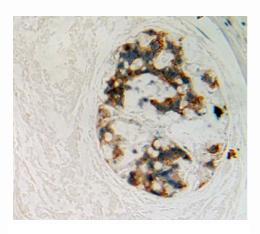
Used in DAB staining on fromalin fixed paraffin- embedded kidney tissue



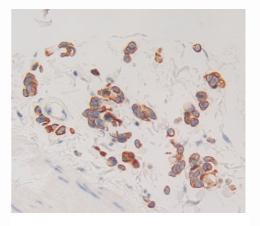
#### **PAA517Hu02**

# Polyclonal Antibody to Keratin 15 (KRT15) Organism Species: Homo sapiens (Human) Instruction manual

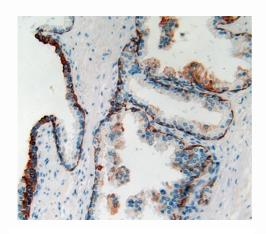
## FOR IN VITRO USE AND RESEARCH USE ONLY NOT FOR USE IN CLINICAL DIAGNOSTIC PROCEDURES



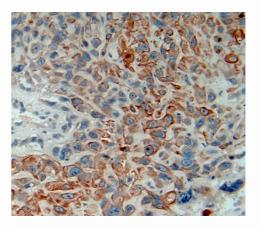
Used in DAB staining on fromalin fixed paraffin- embedded stomach tissue



Used in DAB staining on fromalin fixed paraffin- embedded stomach cancer tissue



Used in DAB staining on fromalin fixed paraffin- embedded prostate glands tissue



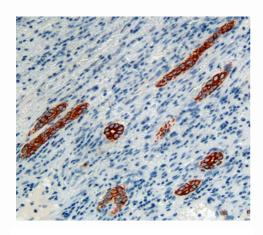
Used in DAB staining on fromalin fixed paraffin- embedded lung cancer tissue



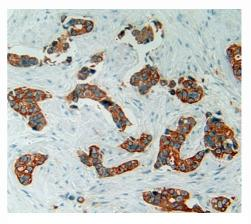
#### **PAA517Hu02**

# Polyclonal Antibody to Keratin 15 (KRT15) Organism Species: Homo sapiens (Human) Instruction manual

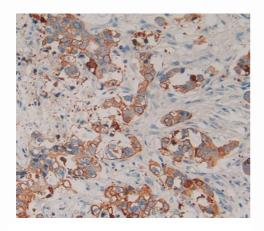
## FOR IN VITRO USE AND RESEARCH USE ONLY NOT FOR USE IN CLINICAL DIAGNOSTIC PROCEDURES



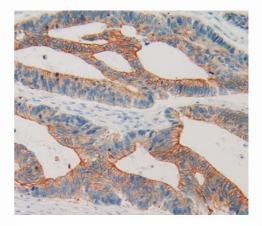
Used in DAB staining on fromalin fixed paraffin- embedded liver cancer tissue



Used in DAB staining on fromalin fixed paraffin- embedded breast cancer tissue



Used in DAB staining on fromalin fixed paraffin- embedded pancreas cancer tissue



Used in DAB staining on fromalin fixed paraffin- embedded rectum cancer tissue