

**MAA532Hu22** 

Monoclonal Antibody to Plasminogen Activator Inhibitor 1 (PAI1)

Organism Species: Homo sapiens (Human)

Instruction manual

FOR RESEARCH USE ONLY NOT FOR USE IN CLINICAL DIAGNOSTIC PROCEDURES

13th Edition (Revised in Aug, 2023)



### [PROPERTIES]

**Source:** Monoclonal antibody preparation

Host: Mouse

Antibody isotype: IgG1 Kappa

**Purification:** Protein A + Protein G affinity chromatography

Clone number: J11

Traits: Liquid

Concentration: 0.84mg/ml

**UOM**: 100µl

Cross Reactivity: N/A

Applications: WB; IHC; ICC/IF

[ IMMUNOGEN ]

Immunogen: Recombinant PAI1 (Val24~Pro402) expressed in E.coli

Accession No.: RPA532Hu02

[ APPLICATIONS ]

Western blotting: 0.01-2µg/mL;

Immunohistochemistry: 5-20µg/mL;

Immunocytochemistry: 5-20µg/mL;

Optimal working dilutions must be determined by end user.

#### [FORMULATION]

Form & Buffer: Supplied as solution form in PBS, pH7.4, containing 0.02% NaN3, 50%

glycerol.

### [ STORAGE AND STABILITY ]

Storage: Avoid repeated freeze/thaw cycles.

Store at 4°C for frequent use.

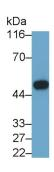
Aliquot and store at -20°C for 24 months.

Stability Test: The thermal stability is described by the loss rate. The loss rate was determined

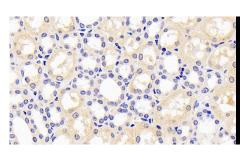
# Coud-Clone Corp.

by accelerated thermal degradation test, that is, incubate the protein at 37°C for 48h, and no obvious degradation and precipitation were observed. The loss rate is less than 5% within the expiration date under appropriate storage condition.

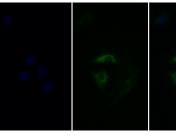
## [ IDENTIFICATION ]



Western Blot; Sample: HepG2 cell
lysate Primary Ab: 0.4µg/ml Mouse AntiHuman PAI1 Antibody Second Ab:
0.2µg/mL HRP-Linked Caprine AntiMouse IgG Polyclonal Antibody
(Catalog: SAA544Mu19)



DAB staining on IHC-P; Samples:
Human Kidney Tissue; Primary Ab:
20?g/ml Mouse Anti-Human PAI1
Antibody Second Ab: 2µg/mL HRPLinked Caprine Anti-Mouse IgG
Polyclonal Antibody (Catalog:
SAA544Mu19)



FITC staining on IF;
Sample: Human Hela cell;
Primary Ab: 20ug/ml Mouse AntiHuman PAI1 Antibody
Second Ab: 5?g/ml FITC-Linked
Caprine Anti-Mouse IgG Polyclonal
Antibody
(Catalog: SAA544Mu18)

## [ IMPORTANT NOTE ]

The kit is designed for research use only, we will not be responsible for any issue if the kit was used in clinical diagnostic or any other procedures.