

MAA267Hu22

Monoclonal Antibody to Cathepsin K (CTSK)

Organism Species: Homo sapiens (Human)

Instruction manual

FOR RESEARCH USE ONLY NOT FOR USE IN CLINICAL DIAGNOSTIC PROCEDURES

13th Edition (Revised in Aug, 2023)



[PROPERTIES]

Source: Monoclonal antibody preparation

Host: Mouse

Antibody isotype: IgG2b Kappa

Purification: Protein A + Protein G affinity chromatography

Clone number: C1

Traits: Liquid

Concentration: 1mg/mL

UOM: 100µL

Cross Reactivity: Mouse;Rat;Rabbit;Canine;Porcine;Bovine;Ovine;Equine

Applications: WB

[IMMUNOGEN]

Immunogen: Recombinant CTSK (Ala115~Met329) expressed in E.coli

Accession No.: RPA267Hu01

[APPLICATIONS]

Western blotting: 0.01-3µg/mL;

Optimal working dilutions must be determined by end user.

[FORMULATION]

Form & Buffer: Supplied as solution form in 0.01M PBS, pH7.4, containing 0.05% Proclin-300, 50% glycerol.

[STORAGE AND STABILITY]

Storage: Avoid repeated freeze/thaw cycles.

Store at 4°C for frequent use.


Aliquot and store at -20°C for 24 months.

Stability Test: The thermal stability is described by the loss rate. The loss rate was determined by accelerated thermal degradation test, that is, incubate the protein at 37°C for 48h, and no obvious degradation and precipitation were observed. The loss rate is less than 5% within the

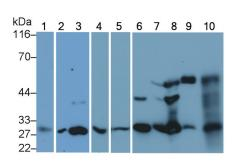
Coud-Clone Corp.

expiration date under appropriate storage condition.

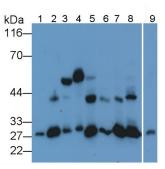
[IDENTIFICATION]



Western Blot; Sample: Rat Skeletal muscle lysate; Primary Ab: 3µg/ml Mouse Anti-Human CTSK Antibody Second Ab: 0.2µg/mL HRP-Linked Caprine Anti-Mouse IgG Polyclonal Antibody (Catalog: SAA544Mu19)



Western Blot; Sample: Lane1: Human
Lung lysate; Lane2: Porcine Heart
lysate; Lane3: Porcine Uterus lysate;
Lane4: Human Cartilage lysate; Lane5:
Human Lung lysate; Lane6: Porcine
Cartilage lysate; Lane7: Rat Ear lysate;
Lane8: Rat Uterus lysate; Lane9:
Mouse Cartilage lysate; Lane10: Mouse
Uterus lysate
Primary Ab: 0.2µg/ml Mouse AntiHuman CTSK Antibody
Second Ab: 0.2µg/mL HRP-Linked
Caprine Anti-Mouse IgG Polyclonal
Antibody
(Catalog: SAA544Mu19)



Western Blot; Sample: Lane1: Human
Cartilage lysate; Lane2: Porcine
Cartilage lysate; Lane3: Rat Ear lysate;
Lane4: Mouse Cartilage lysate; Lane5:
Canine Cartilage lysate; Lane6: Bovine
Cartilage lysate; Lane7: Caprine
Cartilage lysate; Lane8: Rabbit Uterus
lysate; Lane9: Equine Lung lysate
Primary Ab: 0.02µg/ml Mouse AntiHuman CTSK Antibody
Second Ab: 0.2µg/mL HRP-Linked
Caprine Anti-Mouse IgG Polyclonal
Antibody
(Catalog: SAA544Mu19)

[IMPORTANT NOTE]

The kit is designed for research use only, we will not be responsible for any issue if the kit was used in clinical diagnostic or any other procedures.