

PAQ974Mu01

Polyclonal Antibody to Family With Sequence Similarity 19, Member A2 (FAM19A2)

Organism Species: Mus musculus (Mouse)

Instruction manual

FOR RESEARCH USE ONLY

NOT FOR USE IN CLINICAL DIAGNOSTIC PROCEDURES

13th Edition (Revised in Aug, 2023)

Cond-Clone Corp.

[PROPERTIES]

Source: Polyclonal antibody preparation

Host: Rabbit

Purification: Antigen-specific affinity chromatography followed by Protein A affinity

chromatography

Traits: Liquid

Concentration: 0.5mg/mL

UOM: 100µL

Cross Reactivity: N/A

Applications: WB; IHC

[IMMUNOGEN]

Immunogen: Recombinant FAM19A2 (Ala31~Ser119) expressed in E.coli

Accession No.: RPQ974Mu01

[APPLICATIONS]

Western blotting: 0.01-2µg/mL;

Immunohistochemistry: 5-20µg/mL;

Optimal working dilutions must be determined by end user.

[FORMULATION]

Form & Buffer: Supplied as solution form in 0.01M PBS, pH7.4, containing 0.05% Proclin-300,

50% glycerol.

[STORAGE AND STABILITY]

Storage: Avoid repeated freeze/thaw cycles.

Store at 4°C for frequent use.

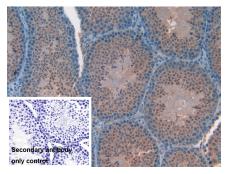
Aliquot and store at -20°C for 24 months.


Stability Test: The thermal stability is described by the loss rate. The loss rate was determined by accelerated thermal degradation test, that is, incubate the protein at 37°C for 48h, and no obvious degradation and precipitation were observed. The loss rate is less than 5% within the

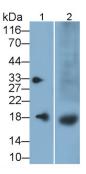
Contend Cloud - Clone Corp.

expiration date under appropriate storage condition.

[IDENTIFICATION]







DAB staining on IHC-P; Figure. Western Blot; Sample: Lane1: Mouse Liver Tissue; Lane2: Mouse Liver Tissue; Lane3: Mouse Pancreas FAM19A2 Antibody Tissue. Private Caprine Anti-Rabbit IgG Polyclonal Antibody Cap(Catalog: SAA544Rb19)

Western Blot; Sample: Lane1: Mouse Liver lysate; Lane2: Mouse Cerebrum lysate Primary Ab: 0.2µg/ml Rabbit Anti-Mouse FAM19A2 Antibody Second Ab: 0.2µg/mL HRP-Linked Caprine Anti-Rabbit IgG Polyclonal Antibody (Catalog: SAA544Rb19) Selected

[<u>IMPORTANT NOTE</u>]

The kit is designed for research use only, we will not be responsible for any issue if the kit was used in clinical diagnostic or any other procedures.